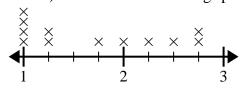


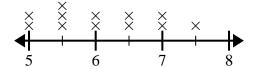
Use the line plots to answer each question.

1) The line plot below shows the size (in inches) of several different frog species.



What is the difference in size between the shortest species and longest species of frog?

2) The line plot below shows the distance students lived from the school (in miles).



What is the difference in miles between the students who live closest and furthest away?

Answers

1. _____

2.

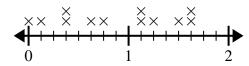
3.

4. _____

5. _____

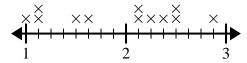
6. _____

3) The line plot below shows the amount of water (in gallons) students drank in a week.



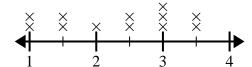
What is the difference in the lowest amount of water and the highest amount of water students drank?

4) The line plot below shows the sizes of different insects (in inches).

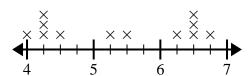


What is the difference in size between the shortest and longest insect?

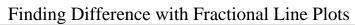
5) The line plot below shows the distance (in miles) Emily walked each day.



What is the difference in distance between the fewest miles she walked in a day and most miles she walked in a day? The line plot below shows the height (in inches) of different phone brands.



What is the difference in height between the shortest phone and longest phone?

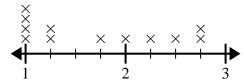


Answer Key

Name:

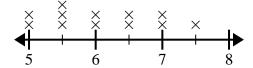
Use the line plots to answer each question.

1) The line plot below shows the size (in inches) of several different frog species.



What is the difference in size between the shortest species and longest species of frog?

2) The line plot below shows the distance students lived from the school (in miles).



What is the difference in miles between the students who live closest and furthest away?



2. 2¹/₂

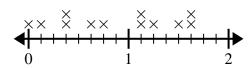
 $1\frac{5}{8}$

4. 1⁷/₈

 $\frac{2^{1}}{2}$

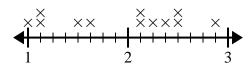
 $\frac{2^{3}}{4}$

3) The line plot below shows the amount of water (in gallons) students drank in a week.



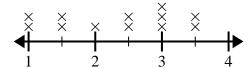
What is the difference in the lowest amount of water and the highest amount of water students drank?

4) The line plot below shows the sizes of different insects (in inches).



What is the difference in size between the shortest and longest insect?

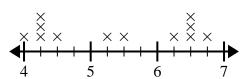
5) The line plot below shows the distance (in miles) Emily walked each day.



What is the difference in distance between the fewest miles she walked in a day and most miles she walked in a day?

www.CommonCoreSheets.com

The line plot below shows the height (in inches) of different phone brands.



What is the difference in height between the shortest phone and longest phone?