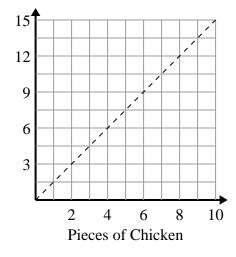


Determine which statements about the graph are true.

2,500 page 2,000 1,500 1,000 500 2 4 6 8 10 Sodas Drank

- A. The point (2, 500) shows that drinking 2 sodas will mean you consumed 500 calories.
- B. The point (1, 250) shows that to consume 250 calories you'd have to drink 1 soda.
- C. The point (250, 1) shows that drinking 1 soda will mean you consumed 250 calories.
- D. The point (1000, 4) shows that drinking 4 sodas will mean you consumed 1000 calories.

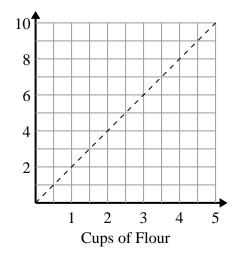
2)



- A. The point (1, 1.5) shows that with \$1.5 you can buy 1 piece of chicken.
- B. The point (5, 7.5) shows that 5 pieces of chicken will cost \$7.5.
- C. The point (9, 6) shows that 6 pieces of chicken will cost \$9.
- D. The point (4, 6) shows that 4 pieces of chicken will cost \$6.

3)

Batches of Cookies



- A. The point (4, 2) shows that 2 cups of flour will make 4 batches of cookies.
- B. The point (6, 3) shows that 3 cups of flour will make 6 batches of cookies.
- C. The point (4, 8) shows that 4 cups of flour will make 8 batches of cookies.
- D. The point (9, 4.5) shows that 9 batches of cookies require 4.5 cups of flour.

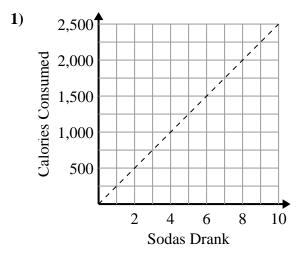
**Answers** 

· \_\_\_\_\_

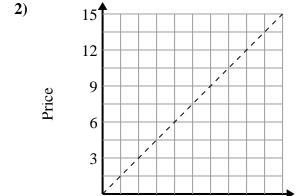
2. \_\_\_\_\_

3. \_\_\_\_\_

## Determine which statements about the graph are true.



- A. The point (2, 500) shows that drinking 2 sodas will mean you consumed 500 calories.
- B. The point (1, 250) shows that to consume 250 calories you'd have to drink 1 soda.
- C. The point (250, 1) shows that drinking 1 soda will mean you consumed 250 calories.
- D. The point (1000, 4) shows that drinking 4 sodas will mean you consumed 1000 calories.



2

4

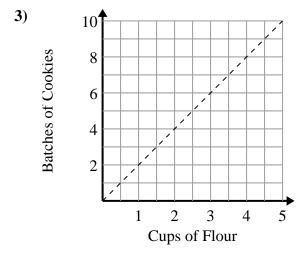
6

Pieces of Chicken

8

10

- A. The point (1, 1.5) shows that with \$1.5 you can buy 1 piece of chicken.
- B. The point (5, 7.5) shows that 5 pieces of chicken will cost \$7.5.
- C. The point (9, 6) shows that 6 pieces of chicken will cost \$9.
- D. The point (4, 6) shows that 4 pieces of chicken will cost \$6.



- A. The point (4, 2) shows that 2 cups of flour will make 4 batches of cookies.
- B. The point (6, 3) shows that 3 cups of flour will make 6 batches of cookies.
- C. The point (4, 8) shows that 4 cups of flour will make 8 batches of cookies.
- D. The point (9, 4.5) shows that 9 batches of cookies require 4.5 cups of flour.

- 1. **A,B**
- 2. **A,B,D** 
  - C