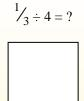
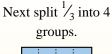
Use the visual model to solve each problem.



a whole.

Split the whole into 3 pieces and fill in 1 section.




To figure out the size of each piece in comparison to the whole, split the whole into 4 groups.



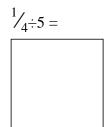
To solve, start with of $\frac{1}{3}$

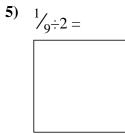
each piece.

Now you can see the size This shows the size of Each piece is $\frac{1}{12}$ of the whole. Or: $\frac{1}{3} \div 4 = \frac{1}{12}$

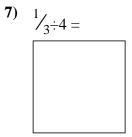


1)
$$\frac{1}{3} \div 2 =$$





6)
$$\frac{1}{6 \div 2} =$$



$$\frac{1}{2} \div 5 =$$

12)
$$\frac{1}{4} \div 2 =$$



Use the visual model to solve each problem.



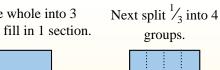
To solve, start with

a whole.

Split the whole into 3 pieces and fill in 1 section.

Now you can see the size

of $\frac{1}{3}$



To figure out the size of each piece in comparison to the whole, split the whole into 4 groups.



This shows the size of Each piece is $\frac{1}{12}$ of the whole. Or: $\frac{1}{3} \div 4 = \frac{1}{12}$ each piece.



Name:

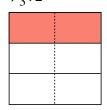


Answers

$$\frac{1}{36}$$

$$\frac{1}{42}$$

 $\frac{1}{3} \div 2 =$

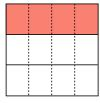


$$\frac{1}{4} \div 5 =$$

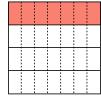




7)
$$\frac{1}{3} \div 4 =$$



$$\frac{1}{4}$$
÷7 =



$$\frac{1}{2} \div 5 =$$



11)

12)
$$\frac{1}{4} \div 2 =$$