



Determine which pictograph best represents the information in the chart.

Answers

1)

Year	Snow Days
1991	2
1992	6
1993	3
1994	10
1995	5

2)

Year	Snow Days
1991	7
1992	8
1993	10
1994	4
1995	5

3)

Year	Snow Days
1991	2
1992	7
1993	6
1994	10
1995	4

4)

Year	Snow Days
1991	7
1992	10
1993	3
1994	2
1995	8

5)

Year	Snow Days
1991	6
1992	9
1993	1
1994	8
1995	4

6)

Year	Snow Days
1991	9
1992	10
1993	1
1994	2
1995	6

1. _____

2. _____

























3. _____


4. _____

5. _____























6. _____


A.

Year	Snow Days
1991	     
1992	      
1993	  
1994	 
1995	     























Each  = 1 day of snow


B.

Year	Snow Days
1991	      
1992	      
1993	
1994	 
1995	    






















Each  = 1 day of snow


C.

Year	Snow Days
1991	 
1992	    
1993	  
1994	      
1995	    





























Each  = 1 day of snow


D.

Year	Snow Days
1991	    
1992	     
1993	
1994	    
1995	   





















Each  = 1 day of snow


E.

Year	Snow Days
1991	     
1992	      
1993	      
1994	   
1995	   

Each  = 1 day of snow

F.

Year	Snow Days
1991	 
1992	    
1993	   
1994	     
1995	  

Each  = 1 day of snow



Determine which pictograph best represents the information in the chart.

Answers

1)

Year	Snow Days
1991	2
1992	6
1993	3
1994	10
1995	5

2)

Year	Snow Days
1991	7
1992	8
1993	10
1994	4
1995	5

3)

Year	Snow Days
1991	2
1992	7
1993	6
1994	10
1995	4

4)

Year	Snow Days
1991	7
1992	10
1993	3
1994	2
1995	8

5)

























Year	Snow Days
1991	6
1992	9
1993	1
1994	8
1995	4


6)

Year	Snow Days
1991	9
1992	10
1993	1
1994	2
1995	6























1. **C**2. **E**3. **F**4. **A**5. **D**6. **B**


A.

Year	Snow Days
1991	     
1992	      
1993	  
1994	 
1995	     























Each  = 1 day of snow


B.

Year	Snow Days
1991	      
1992	      
1993	
1994	 
1995	    






















Each  = 1 day of snow


C.

Year	Snow Days
1991	 
1992	    
1993	  
1994	      
1995	    




























Each  = 1 day of snow


D.

Year	Snow Days
1991	    
1992	     
1993	
1994	    
1995	   





















Each  = 1 day of snow


E.

Year	Snow Days
1991	     
1992	     
1993	      
1994	   
1995	   

Each  = 1 day of snow

F.

Year	Snow Days
1991	 
1992	    
1993	   
1994	     
1995	  

Each  = 1 day of snow