



Measure each of the bars (in centimeters) and then generate a line plot based on the information.

Answers



1. _____



2. _____



3. _____



4. _____



5. _____



6. _____



7. _____



8. _____



9. _____



10. _____



11. _____



12. _____



13. _____



14. _____


















15. _____

Line Plot



Measure each of the bars (in centimeters) and then generate a line plot based on the information.

- 1)  3
- 2)  3
- 3)  3
- 4)  3
- 5)  4
- 6)  3
- 7)  3
- 8)  5
- 9)  3
- 10)  3
- 11)  6
- 12)  3
- 13)  3
- 14)  3
- 15)  4

- Answers
- 1. 3
 - 2. 3
 - 3. 3
 - 4. 3
 - 5. 4
 - 6. 3
 - 7. 3
 - 8. 5
 - 9. 3
 - 10. 3
 - 11. 6
 - 12. 3
 - 13. 3
 - 14. 3
 - 15. 4

Line Plot

