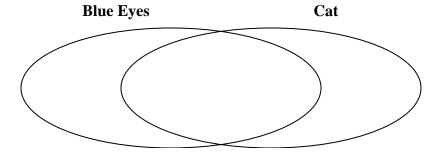


## Solve each problem.

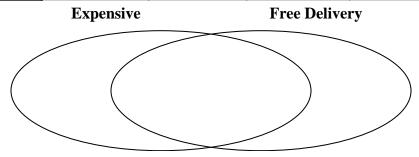
1) The table below shows the physical traits of different students. Use the chart to fill in the Venn Diagram.

	Tom	Mark	Carl	Rey	Kim	Pam
Eye Color	Blue	Green	Blue	Green	Blue	Green
Pet	Cat	Cat	Cat	Cat	Cat	Cat



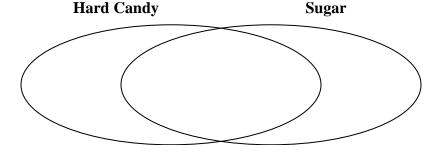
2) The table below shows the information on several pizza places. Use the chart to fill in the Venn Diagram.

	John's Pizza	Italy's Best	Slice of Life	Za Pizza	Oven Baked	Pizza Bros
Price	Cheap	Expensive	Cheap	Expensive	Expensive	Expensive
Delivery	Free	Pay	Free	Free	Free	Pay



3) The table below shows the attributes of several types of candy. Use the chart to fill in the Venn Diagram.

	Yum-Yums	Fidgies	Ribbles	Googlies	Dubbles	Banonza
Type	Hard	Hard	Hard	Hard	Soft	Soft
Flavor	Sugar	Chocolate	Sugar	Chocolate	Sugar	Sugar





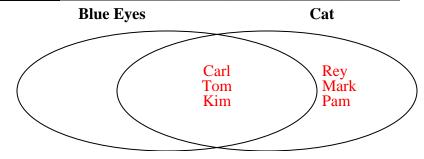
Name:



## Solve each problem.

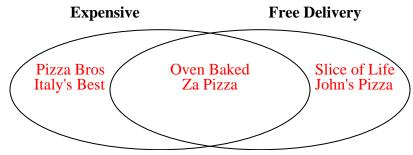
The table below shows the physical traits of different students. Use the chart to fill in the Venn Diagram.

	Tom	Mark	Carl	Rey	Kim	Pam
Eye Color	Blue	Green	Blue	Green	Blue	Green
Pet	Cat	Cat	Cat	Cat	Cat	Cat



The table below shows the information on several pizza places. Use the chart to fill in the Venn Diagram.

	John's Pizza	Italy's Best	Slice of Life	Za Pizza	Oven Baked	Pizza Bros
Price	Cheap	Expensive	Cheap	Expensive	Expensive	Expensive
Delivery	Free	Pay	Free	Free	Free	Pay



The table below shows the attributes of several types of candy. Use the chart to fill in the Venn Diagram.

	Yum-Yums	Fidgies	Ribbles	Googlies	Dubbles	Banonza
Type	Hard	Hard	Hard	Hard	Soft	Soft
Flavor	Sugar	Chocolate	Sugar	Chocolate	Sugar	Sugar

